

#### Our **VISION** for the **FUTURE**



Dedicated to food and animal safety.

Dearcated to food and animal safety

# **Neggen** Investor Presentation



### **Forward looking statement**

Certain portions of this presentation that do not relate to historical financial information constitute forward-looking statements. These forward-looking statements are subject to certain risks and uncertainties.

Actual future results and trends may differ materially from historical results or those expected depending on a variety of factors listed in Management's Discussion and Analysis of Financial Condition and Results of Operations in the Company's most recently filed SEC Form 10-K.



## In the Beginning

## 1982



Herbert D. Doan President & CEO, Retired Dow Chemical Corporation

## MICHIGAN STATE UNIVERSITY



James L. Herbert Founder Chairman of Board Neogen






### John Adent, CEO 2020: our vision for the future



## **Our Mission**

The Mission of Neogen is to be the leading company in the development and marketing of solutions for food and animal safety.













## We Are A Food Safety Company

#### From Inside the Farm Gate Intervention Products

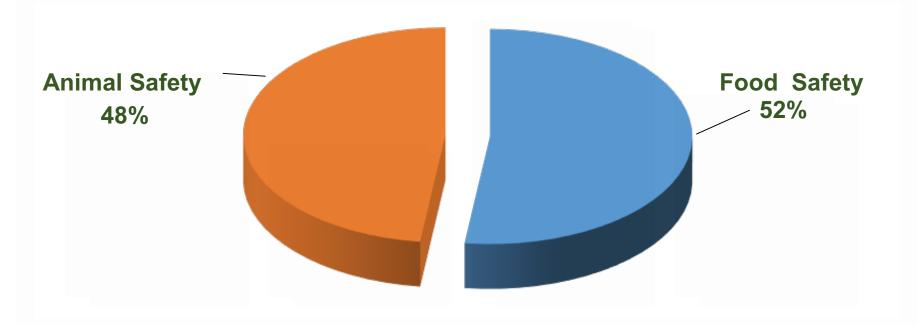
#### To Food on the Plate Diagnostic Products



## **Products & Markets: Overview**

#### Food Safety Revenues FY 2019 - \$213,474,000

Diagnostic tests for food and feed producers and processors.



#### Animal Safety Revenues FY 2019 - \$200,712,000

Veterinary instruments, animal care products, cleaners and disinfectants, insecticides, rodenticides, diagnostic tests for drug detection in livestock and racing animals, vaccines, and genomics analysis.



### **Revenue / Net Income**



**Neogen's Revenue Growth Rate since 2000 is 17%** 



### **Animal Safety Products**

Veterinary Instruments Rodenticides Insecticides Cleaners and Disinfectants

Pharmaceuticals Diagnostic Tests Vaccines



Neogen niche access\$2+ BillionNiche market growth rate3-5%Neogen market share12%



### **Food Safety Products**

Tests for: Pathogens Toxins Allergens **Drug Residues Spoilage Organisms** Sanitation Culture Media









Neogen niche access\$2+ BillionNiche market growth rate6-8%Neogen market share12%



## **Pathogen Detection**

 Detect deadly organisms that could be in animal feed or human food such as Salmonella, E. coli, Listeria and Campylobacter





## **Natural Toxins**

Aflatoxin > DON Fumonisin Ochratoxin T-2 Toxin Zearalenone Histamine







## **Allergen Testing Solutions**

 Almond, Casein, Cashew, Coconut, Crustacea, Egg, Gliadin, Gluten, Hazelnut, Mustard, Peanut, Pecan, Sesame, Soy, Total Milk, Tree Nuts, Walnuts











## **Drug Residue Tests**

- Milk antibiotics
- Food animals
- Competitive animals





## **Spoilage Organism Detection**

#### For Food and Nutraceuticals

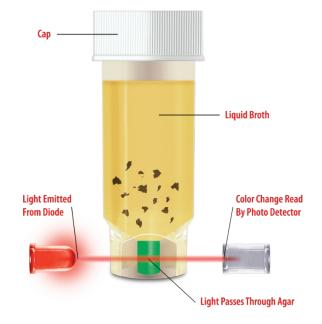


### Bio**Lumix**





	Testing Times			
Hours not Days	Typical Sample Bioburden Level	Conventional Method	Soleris Method	
Total Viable Count	100,000	48 hours	6-8 hours	
Coliform	100	24 hours	9-10 hours	
E coli	10	24 hours	7-10 hours	
Yeast and Mold	10	5 days	40-48 hours	
Lactics	100	3-5 days	30-35 hours	





## **Bacterial & General Sanitation**

#### Access Sampler

#### Surface Sampler

Water Sampler

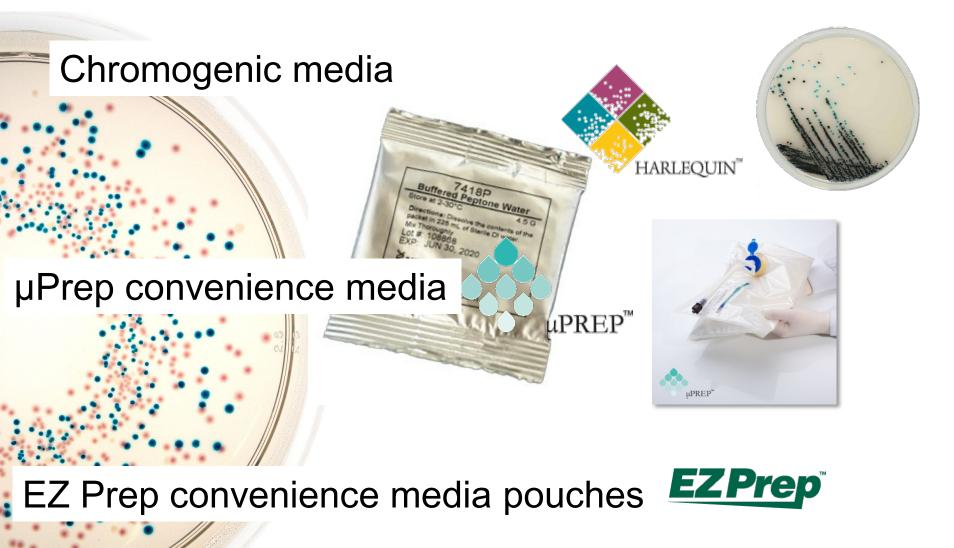
AccuPoint Advanced HC

NEOGET

- The ONLY system in the world with an AOAC approval
- Measures ATP to instantly verify sanitation system effectiveness
- Uniquely designed samplers provide consistent results
- Easy-to-implement RFID system



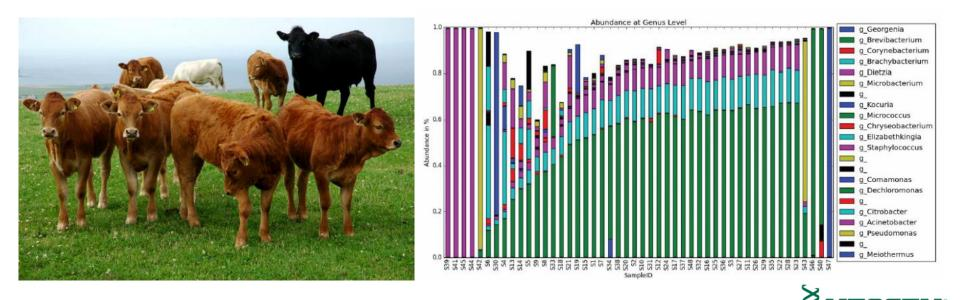
### **Neogen Culture Media**





### **Genomics Services**

- Ran over 4 Million samples in FY 2019
- Breeding optimization
- Detecting microorganisms in a production environment
- Labs in Australia, Brazil, Scotland, Lincoln (Nebraska) AND now Canada



## **Products & Markets**

- Our customers include the world's top food and animal producers and processors.
- Over four hundred products
- Thousands of SKUs







## **Strategy for Growth**

- Expanding Market Share
- Internally Developed Products
- Synergistic Acquisitions
- Expanding International Growth



## **Competitive Advantage**



Dedicated Sales and Marketing team fosters a 'relationship' business



**Market Oriented Approach** 



Widest Product Array in the Industry



**Superior Service and Support** 



## **Internally Developed Products**

- Listeria Right Now
- Rapid *Listeria* test for Environmental Monitoring



- Results in 1 hour
- No enrichment



## **Internally Developed Products**

#### Raptor<sup>®</sup> Integrated Analysis Platform





### **Synergistic Acquisitions**

• 40 acquisitions since 2000



## **Recent Acquisitions**

- <u>University of Queensland Animal Genomics Laboratory</u> (September, 2017) Australia-based genomics lab, now Neogen Australasia.
- <u>Clarus Labs, Inc.</u> (August, 2018) Water Microbiology Testing Technology that includes the patented Colitag<sup>™</sup> water test, which detects dangerous coliform bacteria.
- <u>Livestock Genetic Services (September, 2018)</u> Virginia-based company that specializes in genetic evaluations and data management for cattle breeding organizations
- <u>Delta Genomics (January, 2019) Edmonton based animal genomics laboratory</u>



Neogen Canada Edmonton Alberta

Corporate Headquarters Food Safety Division, Lansing, MI

Animal Safety Division Lexington, KY

Hacco, Inc. Randolph, WI

GeneSeek Lincoln, NE

Prima Tech Kenansville, NC

Chem-Tech Pleasantville, IA

Preserve International Memphis, TN Turlock, CA

## ×

Neogen Europe Ayr, Scotland Heywood, England Rochdale, England

Neogen Latinoamerica Mexico City, Mexico



Neogen do Brasil Sao Paulo, Brazil

Deoxi Biotecnologia Araçatuba, Brazil

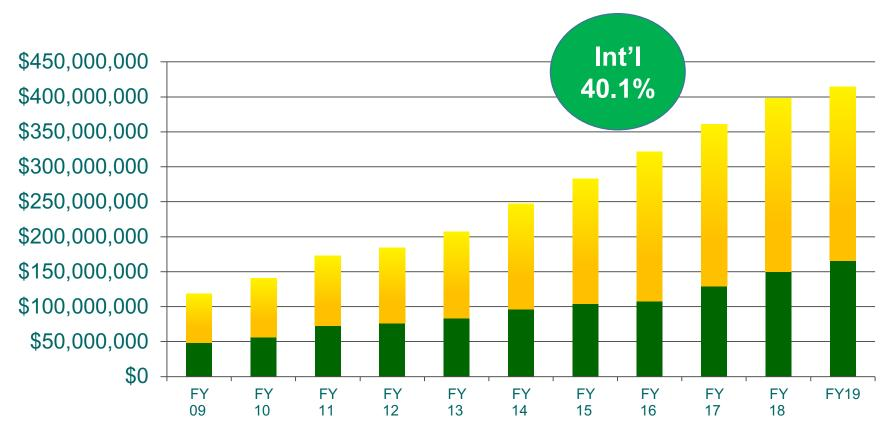
Rogama Pindamonhangaba, Brazil © Neogen India Neogen China IShanghai, China Beijing, China

Neogen India Cochin, India

> Neogen Australasia Gatton, Australia



## **International Sales / Domestic**



- Sales in 146 Countries
- Direct-to-Market in the UK, Germany, France, Netherlands, Mexico, Brazil, India and China
- Changing Regulatory Environment

## **Key Facts**

Symbol	NEOG (Nasdaq)
Corporate Headquarters	Lansing, MI
Stock Price (8/16/2019)    52-Week Range	<b>\$ 70.50</b>    \$50.60 - \$97.38
Shares Outstanding	52,281,700
Market Capitalization	\$3.68 billion
Average Daily Volume (last 50 trading days)	238,794
Debt	\$0
Insider Ownership	2%
Institutional Ownership	92%
Full-time Employee Positions	1700
Fiscal Year	May 31
Accounting Firm	BDO USA, LLP



(in millions except EPS)	FY19	FY18	Q4FY19 (5/31/19)	Q4FY18 (5/31/18)
Revenues	\$414.2	\$397.9	\$109.7	\$108.1
Net Income	\$60.2	\$63.2	\$15.8	\$17.5
EPS	\$1.15	\$1.21	\$.30	\$.33
Gross Margin	46.3%	46.8%	46.0%	44.9%
Operating Income	16.4%	17.6%	17.1%	18.4%



### **Balance Sheet**

(In thousands)	5/31/19	5/31/18
Assets		
Current assets	\$ 449,529	\$ 375,789
Other assets	246,211	242,220
Total assets	\$ 695,740	\$ 618,009
Liabilities & Stockholders' Equity		
Current liabilities	\$ 38,251	\$ 38,688
Long-term debt	0	0
Other long-term liabilities	19,590	19,146
Equity	<u>637,899</u>	<u>560,175</u>
Total liabilities & stockholders' equity	\$ 695,740	\$ 618,009



#### Revenues

- Increases in year-over-year quarterly comparisons for 109 of the past 114 quarters
- Last ten years 10% CAGR

#### Net Income

- Profitable in each of the past 102 quarters
- 15 % growth for the past ten years



## **Investment Opportunity**

- Sustained Growth
- Consistent Business Execution
- Experienced Management Team
- Expanding Worldwide Markets





#### Our **VISION** for the **FUTURE**



Dedicated to food and animal safety.

Dearcated to food and animal safety

# **Neggen** Investor Presentation

